LUTE

Ш \bigcirc \leq Portfolio

<u></u> HIZ **(**)

П

LUTEC **CONNECTED BY LIGHTING**

LUTEC China Head Office

CN8, Far-East Industry Park, Yuyao, Zhejiang, China +86-574-62760832 info@lutec.net

LUTEC Europe Regional Office

Herentalsebaan 425 2160 Wommelgem, Belgium +32 3 284 51 62 info@lutec-europe.com

LUTEC in Germany Austria - Switzerland **ECO-LIGHT Leuchten GmbH**

+49-228-9691090 sales@eco-light.biz

LUTEC in France

Prof & Wholesale channel LUTEC France S.A.S +33-04-75602598 commande@lutec-france.fr

DIY & Specialist channel **COREP SAS**

+33-05-56 49 96 00 contact@corep.com

LUTEC in Iberia

Prof & Specialist channel Spain Silumin S.L.

+34 93 892 40 51 silumin@silumin.es

Prof & Specialist channel Portugal **Duarte Neves LDA**

+351 219 668 100

info@duarteneves.pt

DIY & Garden channel Spain & Portugal LUTEC Lighting Iberia S.L.

+34 670 85 45 57 administracion@luteciberia.com

LUTEC in Hungary-Slovenia-Croatia Czech-Slovakia

LUTEC Lighting Kft +36 30 897 8494 Info@lutec.hu

LUTEC in Poland **DELIGHTING Polska**

+48 61 4367 481 kontakt@delighting.pl

LUTEC in Belgium - The Netherlands WEBRANDS Benelux

+32 3 369 26 16 info@webrands.eu

LUTEC in Italy Lightec Srl.

+39 031 3551342 info@lightecsrl.com

LUTEC in Greece - Cyprus Samba - Eliezer

+30 2104820946 info@samba-eliezer.gr

LUTEC in United Kingdom - Ireland LUTEC UK Ltd

+44 (0) 1992 760870 sales@lutecuk.com

LUTEC in Denmark **LUTEC Scandinavia A/S**

+45 31 63 16 11 Sales@lutec-scandinavia.com

LUTEC in Ukraine **Eurotrade**

+38 044 496 74 83 sales@eurotrade.net.ua

LUTEC in Russia **Oasis Light**

+7 499 5501529 agata-v@rambler.ru

LUTEC in Israel Nisko Group LTD.

+972-72-2400636 info@niskoelec.com

LUTEC in United States - Canada **LUTEC USA LLC**

+(704) 980 4135 shelley.greenberg@lutec.net

LUTEC in Iraq Al-Riyad Group Co. Ltd.

+964 782 2222033 info@alriyad.iq

LUTEC in South Korea Belko Co., Ltd

+82 2 465 0603 belko@belko.co.kr

LUTEC in Chile Manufacturas Eléctricas ByP Ltda.

+56 228 769 400 online@byp.cl

China Central Warehouse in Yuyao

European Central Warehouse Bornem- Belgium

www.lutec.com





LUTEC connect

2 LIGHTING

Hello, nice to meet you we are



one LUTEC, one lighting world

At **LUTEC** we want our smart lighting to provide a quality of light that everyone can enjoy, every day.

Reliability, ease and accessibility for the whole family are our priorities.


A choice of **remote control**, **mobile app control** or **switch control** means everyone can find their own way to enjoy our smart products.

Whatever the control method, we provide LED lamps which can beautify your home, create a comfortable ambience, or simply light up your daily activities. It's easy to adjust the intensity and colour temperature to find the right light for the moment.



our 6 activity segments





make your outdoor life smarter





Control & Adjust your lights From your bedroom to your garden





Splendid light

The way it was meant to be seen

The ambiance of light should fill your home as purely and genuinely as possible.
Enhanced by LUTEC Connect dynamic CCT & RGB colour tuning technology.
It's about freedom without compromise.



the No Worry Technology



We offer an accessible, simple and reliable solution. No need to be a "geek" to install or use LUTEC connect.

☑ Easy to set

In 5 minutes, your account is created and you can use your first light

✓ All the main functions without Internet access*

Thanks to Bluetooth Mesh, it will works without limitation

Your can rely on this technology, it's simple so it's efficient at any time

☑ Up to 100 lights connected

No limitation, plug in as many lights you need No network saturation

✓ Indoor & outdoor control

Bluetooth MESH allows connection of indoor and outdoor lights.

☑ Range up to 50 meters

Stay in you sofa peacefully, and control all the lights

☑ Safe and trustfull

No Cloud, no risk, all your personal data will be safe

☑ Home family friendly solution

The app could be shared to te all family and a remote control is always near by

✓ Connected or not connected, it's your choice

All LUTEC connect products works perfectly even if you don't install the app!

the LUTEC connect app

For a full smart lighting experience

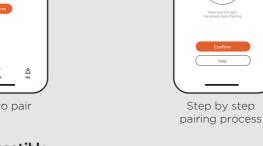










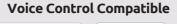















the smart remote control

With Double Integrated function

Simplicity is our promise, as nothing beats the convenience of remote control Full functionality without Internet access No Router & No Wifi required



Point & Play

in the room Infra Red individual control



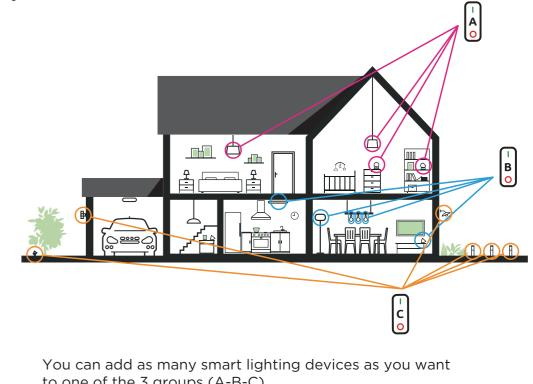




Control every light

Inside or outside the house

Bluetooth Group control



to one of the 3 groups (A-B-C).

I/O push button switches on-off all the lights of the same group.

why Bluetooth Mesh?

Full scalability towards all your indoor and outdoor living spaces

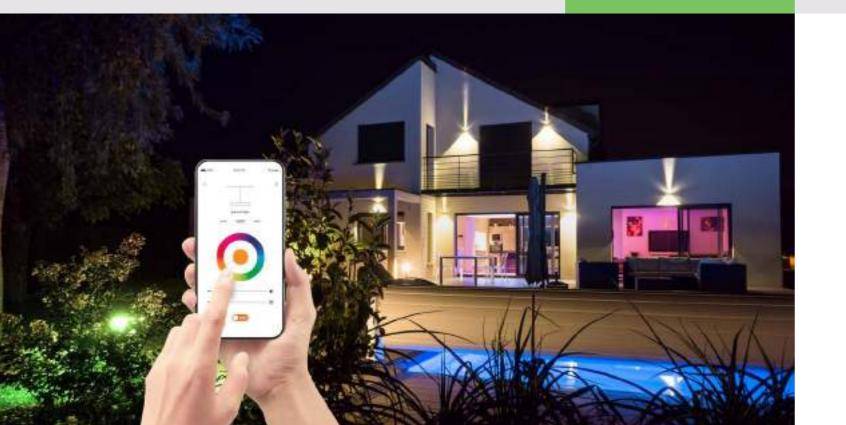
Bluetooth technology, the global standard for wireless connectivity, now supports mesh networking

Easy & stable connection Long range indoor & outdoor Connect up to 100 devices





Outdoor Indoor 20 m



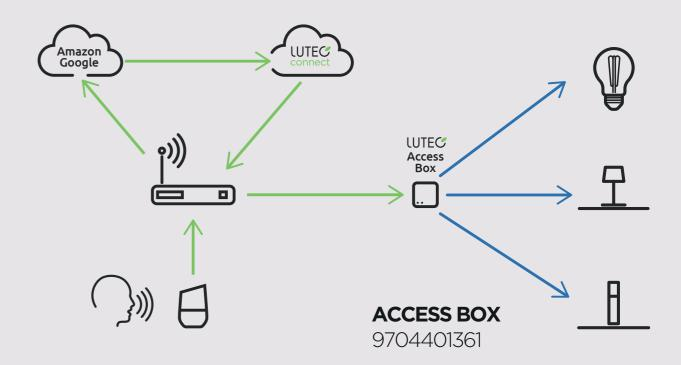
expand the experience

Add the WiFi LUTEC Connect Access Box to the Bluetooth mesh eco-system.

Allows the connection of the Bluetooth mesh ecosystem with your Wifi router at home

The complete LUTEC Connect lighting portfolio is Voice **Control Compatible**





Via Cloud access you can control all the devices in your LUTEC Connect lighting network from anywhere out of home.

visit the dedicated website

to support and inspire our consumers in their experience

www.lutec-connect.world





indoor light

portable



PIALA 8501801361/ P19



MOA 8501701446/ 8501701012/ P21



GLOBE



GLOBE 8500401012/ P23 8500403012/ P25



DOMIO 8505501361/ P27



CARDI 6501702330/ P29



8505601012/ P31



LINEA 8101006331/ P35



KLIPA 8505401446/ 8505401012/P37

ceiling



VIRTUO 8402801446/ 8402802446/ P39



CEPA 8402901446/8402901012/ 8402902446/ 8402902012/ P41



PANTER 8403001012/ P43



TETRA 8403901012/ 8403901446/ P45

recessed spot



SCOP 8304601446/8304601448/ 8304602446/8304602448/P47



ALTUM 8304701446/8304701012/ 8304702446/8304702012/P49



OPTIMA 8304201446/ 8304201448/ P51



RINA 8304301446/ 8304301012/ P53



ETNA 8304101446/ P55

ceiling spot



STANOS 8600501446/ 8600501012/ P57



STANOS 8600502446/ 8600502012/ P57




STANOS 8600504446/ 8600504012/ P57




STAG 8304801446/ 8304801012/ P59









Activity lights Activity lights Night Reading Relaxing Party Fire Ocean Forest Romance

Adjustable whites

piala

portable light

The Piala lamp offers a unique style that complements any home. Place the projector wherever you want in your home: wash the walls of your living room in colourful light or place the lamp on your bedside table as a subtle night light.



smart lighting technology







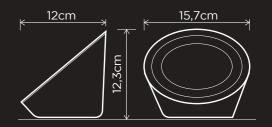


WHITE

8501801361

CLASS II LED 9W 600 Lumen Plastic

F



















RGB













Ocean

Reading





Forest Romance

moa

portable light

The Moa ambiance table lamp, which adds a unique style element to all areas of your home.

Projection on the wall using the different temperature of white or via a large choice of colors will ambiance the space. Wireless operation is possible via remote control or smartphone. Add the access box to activate voice control function.



smart lighting technology







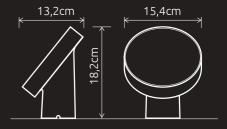


8501701446 8501701012



CLASS II LED 9.7W 450 Lumen Mat PC & Aluminium



























Ocean







Fire

Reading Relaxing









portable light

Create effortlessly the desired atmosphere in every room in the house with the distinctive, compact LUTEC Connect Globe.

Plug it into a power outlet and use the Globe as a stand-alone lamp to bring colourful light.



smart lighting technology







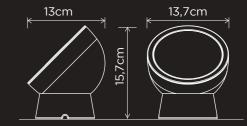


8500401012




CLASS II LED 9.5W 650 Lumen Plastic























*

6500 K

Dimming

Adjustable whites

RGB

Activity lights



Fire









Ocean







Party



globe

portable light

The satined glass ball forms the shade of the Globe table lamp and guarantees a very even and glare-free light radiation on all sides. RGB LEDs are built into the sphere, which can light up in 16 million tones as well as in white. The table lamp is perfect for your sideboard or cupboard and contributes to the atmosphere with its decorative appearance. Wireless operation with separately available remote control or via the Bluetooth app.



smart lighting technology







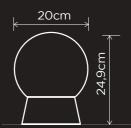


8500403012



CLASS II LED 11.5W 900 Lumen Mat glass & PC









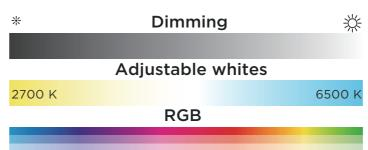














Fire



Ocean













Party

Forest Romance

domio

portable light

The Domio table lamp brings ambiance and color to any room in your home. Designed to provide indirect lighting, you can use to highlight interior decor or to provide a night light in any bedroom. The Glow lamp can go wherever you want, thanks to its builtin, rechargeable battery bring with you as you travel, use it as the centerpiece of a romantic dinner, or take it outdoors to enhance the atmosphere of your summer parties. Enjoy from 2,5 hours of nice lighting up to 24 hours when using the Cozy Candle light effect. The touch press botton allows to switch on/of but also access to main CCT and colours.



smart lighting technology





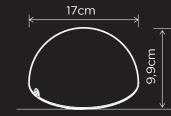


8505501361



CLASS III LED 5.2W - 500 Lumen 3.2V 5000mAh LiFePO4 battery incl. Plastic





















*

6500 K

Dimming

Adjustable whites

2700 K

RGB

Activity lights









Party







Fire



Ocean










cardi

portable light

This portable LUTEC Cardi is a very versatile indoor and outdoor lamp. The lamp creates the perfect atmosphere in any space, but it can also be used more functionally. It is weatherproof and dimmable and features 16 million colours to brighten up any spot. Activate even more smart light functions with the access box. Control your lights hands free and use your voice instead of a mobile device!





smart lighting technology







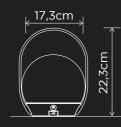


6501702330



CLASS III LED 3.3W - 200 Lumen 3.7V 2200mAh Li-ion battery incl. Synthetics IP54

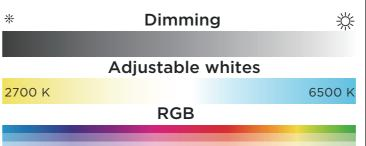


















Party







Ocean










bardo

portable light

The Bardo light bar can be mounted to a wall or beside a TV, laid flat on any surface. In projection to the wall the ambiance will change and get more fun or cosy . A versatile smart light, making nice light effect in living room, and bedroom. The touch press button allows to switch on/of but also access to main warm or cold white and colours.



smart lighting technology





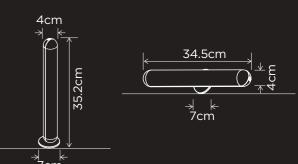




8505601012



CLASS II LED 10.7W 650 Lumen PC & Aluminium Fix it vertically or horizontally E













Dimming Adjustable whites 2700 K 6500 K **RGB**

Activity lights









Party











Ocean Fire



wandie

portable light

Illuminate a wall with colour or create beautiful indirect lighting effects with this sleekly designed Wandie from LUTEC. Thanks to the many white tones, you can also use it as functional lighting in your hobby corner. On the head of the lamp a touch press button allows to switch on/off but also get main CCT and colours light effect. The neon part can be removed from its stand to be used behind a TV, a furniture or a sofa in order to provide ambient light.



smart lighting technology



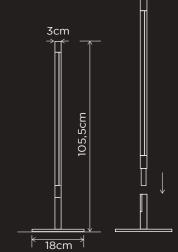




WHITE


8200801446

CLASS II LED 10.5W 1000 Lumen PC & Aluminium











Dimming * Adjustable whites 3000 K 6500 K **RGB Activity lights**



Fire







Party







Ocean









Forest Romance

linea

LED stripe

Get brilliant coloured light throughout your home with the flexible LUTEC light strip, including power supply. Combine the light strip with an access box for access to all smart lighting functions.

Our smart Linea LED full-colour strip lets you bring beautiful indirect light into your home. Simply stick the flexible strip to any surface you like - tray ceilings or under cabinets.



smart lighting technology







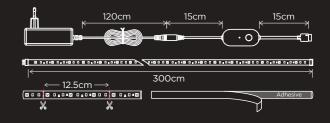


8101006331



CLASS II LED 12W 810 Lumen Plastic





















RGB

Activity lights



2700 K







6500 K

















Ocean



klipa

portable light

At the edge of your desktop, on the windowsill or on a shelf: The Klipa is flexible because it can be clamped to anything. The movable lampshade can be adjusted as you need it. The smart white and colour ambiance LED GU10 lamp provides light in different shades of white and 16 million colours to brighten up any spot.



smart lighting technology





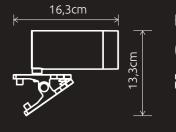


8505401446 8505401012



CLASS II LED 4.7W 440 Lumen Plastic



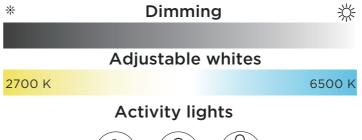












Reading Relaxing

6500K

virtuo

ceiling

With the round LUTEC Connect white ambience Virtuo ceiling lamp, you can enjoy warm to cool white light. The light And you can create the perfect light for your daily activities. Wireless operation with separately available remote control or via the Bluetooth app.



smart lighting technology









virtuo 340: 8402801446



Class I LED 14.7W 1200 LUMEN Plastic




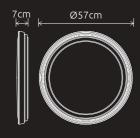
virtuo 570: 8402802446



Class I LED 51W 4000 LUMEN Plastic





















Dimming

Adjustable whites

RGB

Activity lights



Fire







Party

Reading Relaxing

Ocean









cepa

ceiling

Enjoy a subtle glow with the white Cepa ceiling lamp. Thin circle shines in different shades of white and 16 million colours to brighten up any spot. Activate even more smart light functions with the access box. Control your lights hands free and use your voice instead of a mobile device! *Works with Alexa and Google home.



smart lighting technology









cepa 340: 8402901446

Class I - LED 24W - 1000 LUMEN Plastic+Aluminum

*

6500 K

cepa 340: 8402901012

BLACK

WHITE

Class I - LED 24W - 1000 LUMEN Plastic+Aluminum

cepa 450: 8402902446

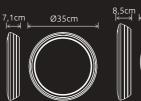


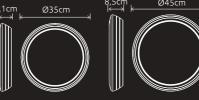
Class I - LED 33W - 2100 LUMEN Plastic+Aluminum

cepa 450: 8402902012



Class I - LED 33W - 2100 LUMEN Plastic+Aluminum









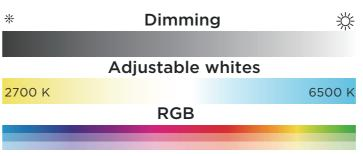
























Fire



Ocean









Party

panter

ceiling

Create a natural atmosphere with this
Panter LED ceiling lamp from LUTEC. The
different shades of white brighten up your
room from the front shade or choose a
smooth colour tone from the back light
projection. Activate even more smart light
functions with the access box. Control
your lights hands free and use your voice
instead of a mobile device! *Works with
Alexa and Google home.



smart lighting technology







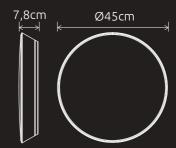


8403001012



CLASS I LED 33W 2200 Lumen Aluminum









WARM WHITE 2700K





COOL WHITE 6500K

Dimming

Adjustable whites

00 K

Activity lights







tetra

ceiling

With the black square LUTEC Connect
Tetra ceiling lamp, you can enjoy warm to
cool white light.Wireless operation with the
separately available smart switch or via the
app. Add an access box to activate all smart
light functions.



smart lighting technology









8403901446



Class I LED 36.5W 2000 LUMEN Metal + PMMA



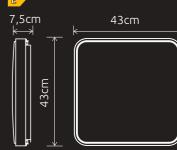
凚

6500 K


8403901012

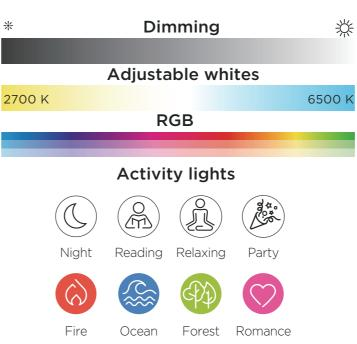


Class I LED 36.5W 2000 LUMEN Metal + PMMA









scop

recessed spot

The LED spotlight Scop for ceiling installation consists of a white / brushed nickel round aluminium frame and a rotating plastic floodlight head. The latter has a GU10 holder and is equipped with a LUTEC Connect lamp which delivers light in various white tones and more than 16 million colours. Wireless operation with the separately available smart switch or via the app. Add an access box to activate all smart light functions.



smart lighting technology







1 kit: 8304601446 3 kits: 8304602446 1 kit: 8304601448 3 kits: 8304602448



Class II LED 4.7W 440 LUMEN Aluminum IP20


















Forest Romance

Fire

Ocean

altum

recessed spot

The Altum recessed spotlight from LUTEC is made of high-quality material and a nice conical design for any interior style. The white and colour ambience LED delivers light in various white tones and more than 16 million colours. Simply switch the lamp on and off, dim and change colours with your smartphone or remote control. When you connect to the access box you get access to the voice control function.



smart lighting technology







1 kit: 8304701446 3 kits: 8304702446 1 kit: 8304701012 3 kits: 8304702012



Class II LED 4.7W 440 LUMEN Aluminum IP20


























Party







Ocean







optima

recessed spot

The LUTEC Connect recessed spotlight Optima is one of the many spots in the collection. The spotlight is round and surrounded by white aluminium. Thanks to high protection rating IP65 you can install in all the bathroom. You can both dim the light and determine the colour of the light via the remote control or via the app, allowing you to easily create the desired atmosphere.



smart lighting technology









8304201446 8304201448



Class II LED 7.7W 450 LUMEN Aluminum IP65



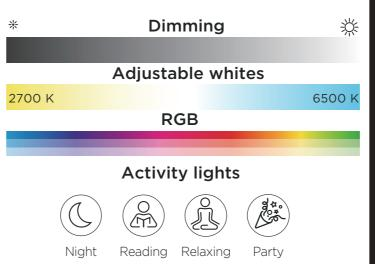












Forest Romance

Fire

Ocean

rina

recessed spot

Create the perfect atmosphere throughout your home with the Rina recessed spotlight. Thanks to high protection rating IP65 you can install in all the bathroom. The white and colour ambience LED delivers light in various white tones and more than 16 million colours. Simply switch the lamp on and off, dim and change colours with your smartphone or remote control. When you connect to the access box you get access to the voice control function.



smart lighting technology









8304301446 8304301012



Class II LED 7.7W 490 LUMEN Aluminum IP65





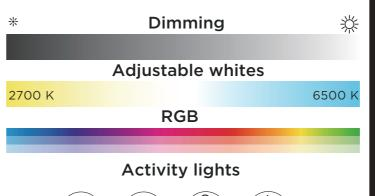






















Fire



Ocean









Party

etna

recessed spot

This white recessed spot Etna provides perfect light in your home and is made for a humid environment. Thanks to its deep shape Etna graces any ceiling. The white and colour ambience LED delivers light in various white tones and more than 16 million colours. Simply switch the lamp on and off, dim and change colours with your smartphone or remote control. When you connect to the access box you get access to the voice control function.



smart lighting technology







8304101446



Class II LED 7.7W 400 LUMEN Aluminum IP65















Dimming Adjustable whites 6500 K 2700 K **Activity lights** Reading Relaxing Ø10cm 5,5cm Ø10cm

22cm

stanos

spot light

The modern black or white Stanos spot light offers varied and cleverly controlled light. The head can rotate and be adjusted from up to down, this option enables optimal lighting diffusion. You can choose different shades of white, so that the right light is available for every moment of the day and every mood. The spotlight is controlled with the compatible App via your own smartphone or tablet. Operation without internet access is also possible with the corresponding remote control available as an accessory.



smart lighting technology









1 spot: 8600501446 1 spot: 8600501012

WHITE BLACK

Class II

LED 6.8W - 400 LUMEN Aluminum + Plastic

2 spots: 8600502446 2 spots: 8600502012



Class II 2×LED 6.8W - 800 LUMEN Aluminum + Plastic



3 spots: 8600504446 3 spots: 8600504012




Class II 3×LED 6.8W - 1200 LUMEN Aluminum + Plastic



















Fire





Party



Relaxing





Ocean







stag

spot light

Use the black or white Stag surface-mounted spotlight for various white tones and more than 16 million colours in all areas of your home. Wireless control with the Bluetooth app. The Stag combines a resolutely modern design with maximum lifespan. The GU10 bulb allows you to adjust the intensity the brightness as well as the color temperature. Romantic, soothing, or simply functional, this luminaire can be placed in several copies on the sides of a large room, or even to create a more original path.



smart lighting technology









8304801446 8304801012



Class I LED 4.7W 440 LUMEN Aluminum IP20







outdoor light


7200501118 / P75

7193003118 / P77

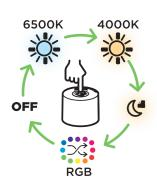


7202201012/ P83

7288906118/ P79



touch control



app control



charging



Dimming Adjustable whites

noma

portable

NOMA is a modular, spheric light which can be used at any desired place indoor & outdoor. Create diverse coloured light scenes by means of App, Touch or Remote control. The starter kit comes with 2 light modules and a charger station (incl. USB cable). Multiple extension possible with the NOMA+ additional module.









additional module

smart lighting technology







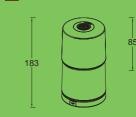


White

8506201331

CLASS III IP44 2×LED 2.3W 1200mAh 2×3.7V Li-ion battery 2×150 Lumen Synthetics











8506204331

CLASS III IP44 **LED 2.3W** 1200mAh 3.7V Li-ion battery 150 Lumen Synthetics















2700 K



Ocean



Reading Relaxing Party

RGB

Activity lights



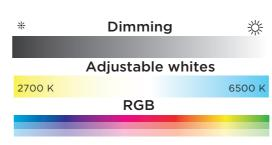
Forest Romance

6500 K



























pepper

portable

PEPPER is a modern, design award winning portable table lamp which is suitable both indoors and outdoors. It can be positioned, moved as desired and the brightness can be adjusted. The battery is easy to chargevia the USB connector and included charging cable. PEPPER invites you to lift it up and take it wherever you want. Take it on a picnic or create cozy lighting in your living room. PEPPER is made of hard plastic and is durable against wind and water.







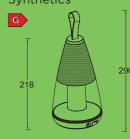




White

8500102331

CLASS III
IP54
LED 4.5W
2200mAh 3.7V Li-ion battery
200 Lumen
Synthetics















mini leto

spike & wall

Give your garden extra atmosphere with this MINI LETO outdoor garden lighting. The integrated connected LED module will not only feature warm white or bright white light but any color you want. Two way installation possible.



smart lighting technology





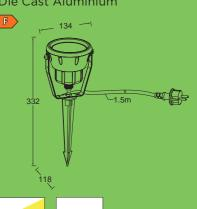




Dark Grey

CLASS II IP65 LED 8W 400 Lumen Die Cast Aluminium

6602903424













cuba

wall

Rectangular, modern & versatile outdoor wall light with integrated connected LED module suitable for vertical and horizontal mounting. The light head with double diffuser can be rotated over 90°. Aslo available with motion sensor.



smart lighting technology









Dark Grey

5193810118

CLASSI IP54 LED 15W 1000 Lumen Die Cast Aluminium















* Dimming Adjustable whites 2700 K RGB Activity lights Night Reading Relaxing Party Fire Ocean Forest Romance

dropsi

wall

Make your garden an inviting place with this contemporary DROPSI wall lamp. The movable spotlight head consists of a double diffuser that will accentuate your outdoor space and, in combination with the connected LED module, will create a very nice immersive effect.



smart lighting technology





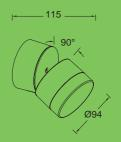




5010901118


CLASS I IP44 LED 8.6W 690 Lumen Die Cast Aluminium











dropa

wall & bollard

The DROPA outdoor wall & bollard light in anthracite grey with integrated connected LED module is made of durable aluminium. The design consists of a double diffuser, one transparent and one opal, that will diffuse in a 360° radius for optimal illumination of paths and other outdoor areas.

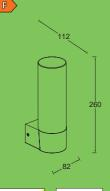



Dark Grey

5000501118

CLASS II IP44 LED 9.5W 500 Lumen Die Cast Aluminium







7200501118


CLASSI


LED 9.5W

IP44









qubo

wall & bollard

QUBO dark grey wall & bollard light diffuse a stunning homogenous connected light. Ideal for general lighting in your garden or terrace.





smart lighting technology









7193003118

CLASSI

LED 16W

1000Lumen

Die Cast Aluminium

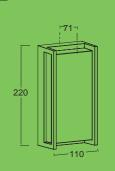
IP54

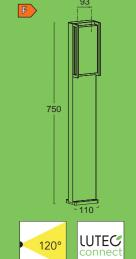
Dark Grey

5193004118

CLASSI IP54 LED 16W 1000 Lumen Die Cast Aluminium











Dimming 崇

Adjustable whites

2700 K

6500 K

RGB

Activity lights














Reading Relaxing Party























t Reading Relaxing

kira

wall & bollard

The KIRA outdoor connected LED wall & bollard light featuring a bended and frameless diffusor. Distributes a homogenous white light to illuminate walls, pathways and other open spaces around your home.





5288909118







Dark Grey

CLASS I IP54 LED 19W 1200 Lumen Die Cast Aluminium

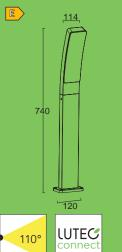







7288906118

CLASS I IP54 LED 19W 1200 Lumen Die Cast Aluminium





* Dimming Adjustable whites 2700 K 6500 K RGB

Activity lights













Ocean











gemini

Wall Up & Down

Minimalistic die-cast wall light with a light output of 900 lumen, the light beam will cover the full surface in the two directions. This elegant 'brick' light in dark grey ensures a perfect light beam thanks to the connected LED module.



smart lighting technology







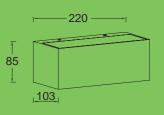


Dark Grey

5189120118


CLASSI IP54 LED 17W 900 Lumen Die Cast Aluminium












touch control



Light on/off

app control



timer function





mains

bollard

The MAINS bollard socket light, with integrated Cloud access box, facilitates away-from-home control for all the devices in your LUTEC connect network.

Convenient full control with the LUTEC connect App including Timer function. Or basic touch control with light on/off button. Comes with two side-earth sockets. Total power supply up to 3500W.



smart lighting technology











Matt Black

7202201012

CLASS I
IP44
LED 11W
750 Lumen
16A - Max. 3500W
Die Cast Aluminium

3000K















Finally solar lighting becoming smart!



solar

- **Energy Saving**
- Easy installation no wires needed
- Higher lumen output



connected

- Easy to install, connect and control
- Fast & Stable bluetooth connection
- Range up to 50m
- Mark Adjustable light settings
- Control by smart phone or motion sensor



Control and adjust your SOLAR lights

Switch your lights on or off, dim your lights, change the temperature or the color according to your mood.









High tech Low energy

Easy to control solar lights for better efficiency and comfort.





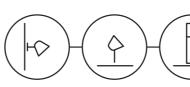






Create Groups For more convenience

Control all your lights at once! Easy and fast set up, you can add or delete any light from the group.









Manage the battery life

Check the battery level at any time. At low battery levels, switch easily from ON to PIR or OFF mode.









Control and adjust your SOLAR lights

With the LUTEC connect App you can switch your lights On/Off, dim or change the color temperature easily.

led color feature available in either the bollard or spike, allows you to create own personalised garden atmosphere, desiging your outdoor space in style with colors or dedicated scenes.





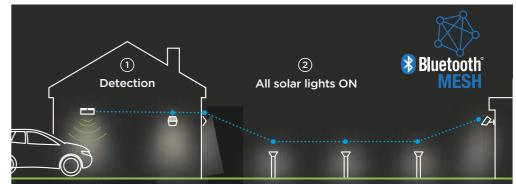


Create Groups For more convenience

From first detection at your driveway or path create a group which allows all lights to illuminate

Create a group with the Solar connect light through the

Thanks to Bluetooth MESH the lights can be easily linked and work simultaneously.



High tech Low energy



Within the application you can select OFF-AUTO-ON mode. Selecting AUTO mode activates the movement sensor, which enables the light to come on only when someone is passing and increases battery life from a single charge.

From the sensor menu you can:

- Activate the detection from near to the sensor to further away
- Set Twilight mode from dusk to dawn
- Choose light reaction time from 10 seconds to 3 minutes
- Constant light : Additional option to set your light output at 20% and also duration after detection from 2 to 8 hours.

Manage the battery life





This feature enables you to quickly check the battery level.

You can decide to increase or decrease the brightness or switch to AUTO mode or even Off, allowing full user control.









Minutes



























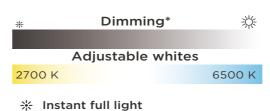


solar









* Dimmable via the app and voice control



tuda

integrated panel

TUDA LED outdoor wall light is a highly efficient light source. It provides light 365 days a year because it is equipped with a highly efficient solar panel and a powerful rechargeable battery. This allows a completely powerless installation. The integrated sensor ensures that the light is automatically switched on when the PIR sensor detects an approaching person. Available with one or three adjustable heads.

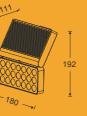


Matt Black

6935501330

CLASS III IP44 LED 8.5W 2*2200mAh 3.7V Li-ion battery 1000 Lumen Synthetics





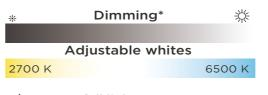












※ Instant full light

* Dimmable via the app and voice control



tuda

integrated panel

TUDA LED outdoor wall light is a highly efficient light source. It provides light 365 days a year because it is equipped with a highly efficient solar panel and a powerful rechargeable battery. This allows a completely powerless installation. The integrated sensor ensures that the light is automatically switched on when the PIR sensor detects an approaching person. Available with one or three adjustable heads.















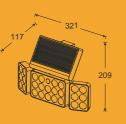
Matt Black

6935502330

CLASS III IP44 LED 13W 2*2200mAh 3.7V Li-ion battery 1500 Lumen Synthetics



Battery Item nr:9759804000

















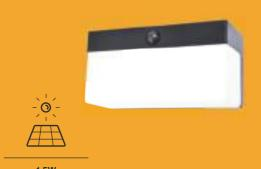


Fran

integrated panel

FRAN is a cordless, solar wall light in a modern and minimalist design. It is charged by sunlight during the day, and turns on automatically when detecting motion. The light is perfect for illuminating your main entrance, driveway or other areas with a lot of traffic. Easy installation with no cables needed. Thanks to the connected module you can light your outdoor space completely to your personal taste via the free app.







monocrystalline





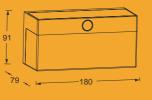
Matt Black

6941502330

CLASS III IP44 LED 9.7W 2200mAh 3.7V Li-ion battery 800 Lumen Synthetics



Battery Item nr:9759804000















Matt Black

6939501330

CLASS III IP54 LED 5W 2200mAh 3.7V Li-ion battery 800 Lumen Synthetics

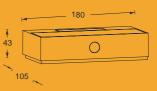
Fadi

integrated panel

Solar connected wall light FADI has a sleek and modern look. The wall lamp has a convenient sensor which will automatically turn on when it gets dark. Can be used as fence lighting or facade lighting. Thanks to the connected module you can light your outdoor space completely to your personal taste via the free app. During the day the lamp will charge itself by means of the solar panel, so that in the evening and at night you can enjoy the cozy warm white light in your garden.



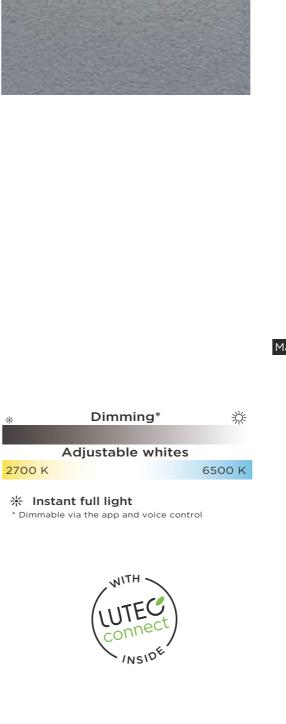
Item nr:9759804000









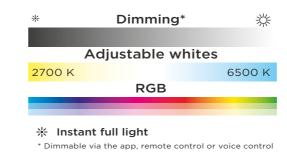












ginbo

wall & spike

The GINBO Solar lamp is good for the environment. This lamp works on solar energy! In addition, it has a modern look and fit every garden or balcony. Furthermore, it also gives exactly the light you want. Thanks to the free app you can adjust color and intensity and even save scenes. From the comfort of your own home!



















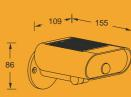


Matt Black

CLASS III IP44 LED 7W 2200mAh 3.7V Li-ion battery 500 Lumen Synthetics



Battery Item nr:9759804000






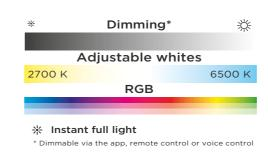














karlo

bollard & spike

The modern garden pathway light KARLO is a beautiful solar lamp that can be used wirelessly anywhere outdoors. The garden path light gets its energy from the solar panel at the head of the fixture. The integrated LEDs shines and reliably illuminate the path. Thanks to the integrated motion detector, light is always available when a person approaches the luminaire. In this way, dark paths from the garage to the house can be illuminated effectively and safely.



Matt Black

6935802012

CLASS III IP44 LED 6.8W 2200mAh 3.7V Li-ion battery 500 Lumen Synthetics



Battery Item nr:9759804000















LUTEC outdoor camera light everything is under control

light

camera



detection

- Powered for lighting
- High definition camera
- Adjustable motion Sensor
- ▼ See, talk and dialogue



connected


- Create groups with other lights
- ☑ Recieve notifications







Recieve an alert when someone approaches your home







Get live notifications via your smartphone when someone approaches your door

Keep an eye on your house anytime, anywhere








Enable you to take a picture or record a video from wherever you are.

Listen and talk live with your visitors







Talk with your delivery person, you will never miss your expected parcel

Thanks to Bluetooth MESH

- Quick and easy to find the device and start the configuration process immediately
- Actively send feedback of a problem during the network configuration
- Create groups with your camera light and trigger other LUTEC connect lights on





EASY

CONNECT





Thanks to Wifi





Be notified and exchange with people away from home.

Keep in touch with home, images are accessible 24 hours a day from your smartphone, including

Voice control ready Works with LUTEC access box sold separately.





Powered For lighting

- Switch your lights on or off
- Dim your lights
- Change the color temperature



Camera high definition

- High-definition video recording at night
- H265-video file size is halved
- Video playback and transmission speed are doubled
- · Alert sensitivity: High, Medium, Low





Adjustable motion Sensor

- Detection reach from near to far distance
- Twilight settings from dark to dusk
- Light time reaction from 10 seconds till 3 minutes
- Constant light: Set your light output at 20% during all night





Secure storage

- SD card Already installed in the product
- Ready to use
- Storage capacity 16 GB







See, talk and dialogue

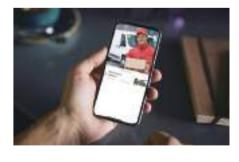
Listen and speak to visitors from wherever you are.

Trigger the siren straight from your app when there is an intruder.

Start continuous recording to get view of the whole event



Visit our dedicated website

















security

connected camera















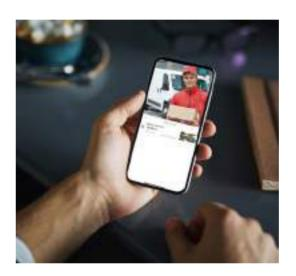
Flood













Flair

wall

Member of the FLAIR traditional lantern series, this smart security camera light will keep an eye on your home. Features an integrated camera, speaker, micro and motion sensor all controllable in one App. Suitable for LED filament bulbs, not included.











Matt Black

5288811012

CLASSI IP44 E27 Max.40W Die Cast Aluminium





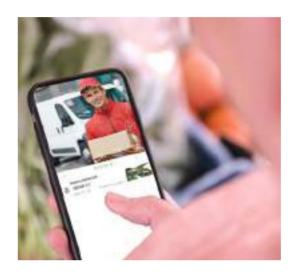




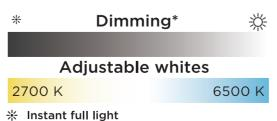












cuba

wall

Extension of the design award winning CUBA series, this smart security camera light will keep an eye on your home. Features an integrated camera, speaker, micro and motion sensor all controllable in one App. Multiple orientation possibilities of the light-head, camera and motion sensor.















5193812118

CLASS I IP44 LED 17.3W 1000 Lumen Die Cast Aluminium













^{*} Dimmable via the app and voice control

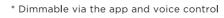












pollux

wall

Compact and elegant aluminium wall light. The tubular design makes a good fit at your front or back door. Features an integrated camera, speaker, micro and motion sensor all controllable in one App.







5196004118







CLASS I IP44 LED 18.8W 1200 Lumen Die Cast Aluminium


















Dimming* Adjustable whites 2700 K 6500 K

※ Instant full light

* Dimmable via the app and voice control



elara

wall

Tubular stainless steel wall light with a familiar design for entry-door application. This lamp has a perfect finish and appropriate combination of the used materials. The integrated LED connected module will give you all the freedom to control your light on your smart devices. Camera, Speaker, Microphone & PIR motion sensor are fully integrated in the fixture. Also available in dark grey.



5267106001 Dark Grey 5267106118

CLASS II IP44 LED 17.5W 1300 Lumen Stainless Steel







CLASS II IP44 LED 17.5W 1300 Lumen Die Cast Aluminium



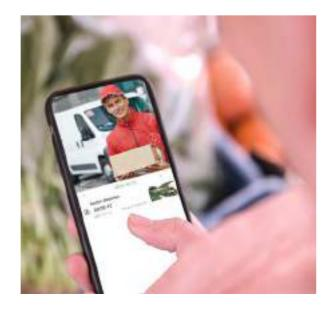














draco

wall

Double head projector with integrated connected LED module & multiple orientation possibilities. It gives you full flexibility to cover the desired area. Comes with light, audio, video and detection all controllable in one App.











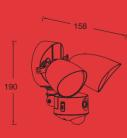


Matt Black

7622220012

CLASS I IP44 LED 19W 1200 Lumen Die Cast Aluminium








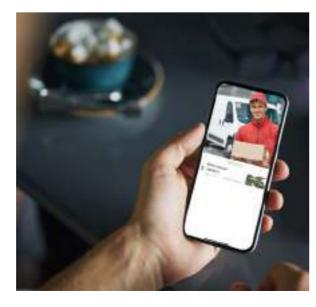












* Dimming* Adjustable whites 2700 K 6500 K

st Instant full light

* Dimmable via the app and voice control



libra

wall & ceiling

Double head projector in the LUTEC connected camera range. The two "wings" feature a diffusor surface without edges, resulting in a perfectly homogeneous light beam. The automatic plug-in connection allows a simple & easy installation.

The multiple orientation possibilities will give you full flexibility to cover the desired area.













White

7632406053

CLASS I IP44 LED 36W 3400 Lumen Synthetics

























* Instant full light

^{*} Dimmable via the app and voice control



artica

wall

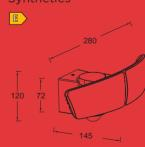
Modern sensor 2 heads floodlight with high-quality design, ideal for illuminating large areas around buildings thanks to its high light output. An IR sensor with 180° registration angle and a range of up to 18m are fully integrated. Pleasant and powerful light thanks to the high-quality LED panel. The integrated LED connected module will give you all the freedom to control your light on your smart devices.



7635605331

White

CLASS II IP44 LED 14.5W 1200 Lumen Synthetics











bulb









G100 E27 8731201316/ P131



GU10 8731601316/ 8731602316/ P131



FILAMENT C E14 8712501312/ P133



FILAMENT A60 E27 8711001312/ P133



FILAMENT ST64 E27 8711101312/ P133



FILAMENT G95 E27 FIL. 8711201312/ P133 871









Activity lights















Ocean







led bulb

light source

LED lamps from LUTEC provide brilliant light, have a long life and bring immediate energy savings. These ambiance lamps with 16 million colours and different shades of white offer everything you need to give your home a whole new look. Control the lights directly via the app, or connect with the acces box for access to all available smart lighting functions, such as personalising light scenes, setting timers and much more.



smart lighting technology







1 kit: 8731001316 2 kits+remote: 8731002316



A60 E27 LED 9.2W - 750 LUMEN - Plastic



8731201316



G100 E27 LED 10.5W - 950 LUMEN - Plastic



1 kit: 8731601316 2 kits+remote: 8731602316



GU10 LED 4.7W - 440 LUMEN - Plastic









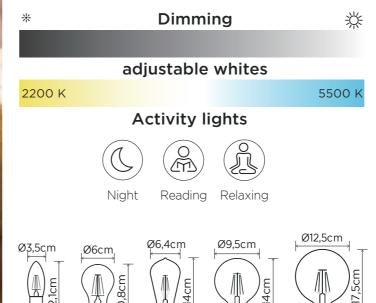












Filament

light source

This LUTEC Connect decorative LED lamp has a vintage design and an 'old-fashioned' filament. The lamp gives a pleasant, soft warm white glow that you can easily adjust with the app on your smartphone or tablet. You can further enhance the decorative effect by combining decorative LUTEC lamps in various designs at different heights. This bulb can bring a decorative ambiance to a bright light effect and fit any activity like relaxing or working.



smart lighting technology

LED 7.5W - 835 LUMEN - Glass









8712501312	■ AMBER
C E14 LED 4.2W - 470LUMEN - Glass	E
8711001312	AMBER
A60 E27 LED 7.5W - 835 LUMEN - Glass	E
8711101312	AMBER
ST64 E27 LED 7.5W - 835 LUMEN - Glass	<u>E</u>
8711201312	AMBER
G95 E27 LED 7.5W - 835 LUMEN - Glass	E
8711301312	AMBER
G125 E27	

E

control at the tip of your fingers



accessory

LUTEC connect



9702315361/ P139



ACCESS BOX 9704401361/ P140





SMART SWITCH 9706201361/ P141

DAWNY 9760002330/ P143



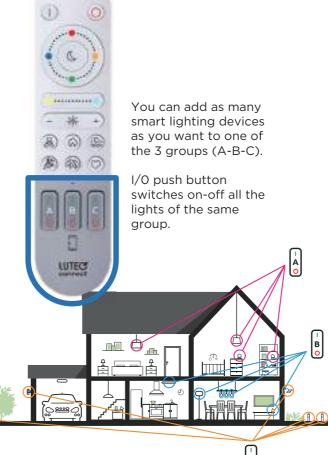
Point & Play in the room Infra Red individual control

ON/OFF adjustable White Dimming Colors Scenes

Night Light Work light Party Fire Forest Ocean Romantic

Control every light

Inside or outside the house Bluetooth Group control



remote

accessories

A 2-in-1 remote control that allows you to switch the power off from the top half by pointing to change the intensity of the light, the color changing temperature. and access the colors or even multiple varied scenes. From its lower part, you can turn a group of lamps on or off from anywhere in the house.



smart lighting technology







9702315361

● WHITE

Infra Red individual control Plastic

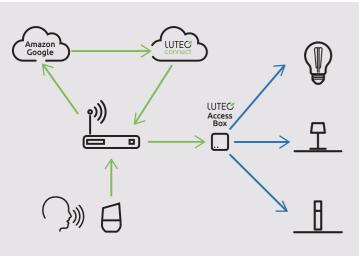


expand the experience

Add the WiFi LUTEC Connect Access Box to the Bluetooth mesh eco-system. Allows the connection of the Bluetooth mesh ecosystem with your Wifi router at home.

The complete LUTEC Connect lighting portfolio is Voice Control Compatible





Via Cloud access you can control all the devices in your LUTEC Connect lighting network from anywhere out of home.

access box

accessories

Small in size, it can be easily installed. Even if this accessory is not essential for the proper functioning of the complete system, it is however necessary to access certain functionalities such as voice control but also the programming of one or more lamps over time or according to a particular condition such as the weather.



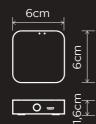
smart lighting technology



9704401361

WHITE

gateway Plastic







Long press for

10s to reset





Click to turn the light on/off

Double click to switch mode







Press and rotate to change the

Function Buttons A/B/C



- 1. Long press to add the device to the group
- 2. Short press to activate and control group devices
- 3. Double click to delete the device after restarted

smart switch

accessories

Very ingenious, this accessory can be easily attached thanks to its 3M self-adhesive system. No need to connect to the electrical network, it allows you to switch on and off with a single click or to vary the intensity and temperature of the lamps in a room or in a zone defined in the application. 3 zones are possible A, B, C allowing a wide coverage, for example the lamps of the room where the switch is installed, the exterior lighting or a complete zone such as a ground or a complete floor.



smart lighting technology

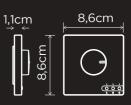




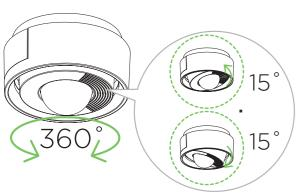
9706201361

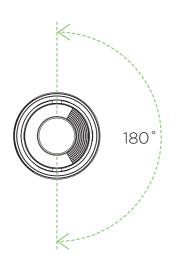
WHITE

Smart switch Plastic











Easy & fast pairing with LUTEC connect app



Install the LUTEC access box, essential to make this motion sensor linkable to any other LUTEC connect light.



Adjust in the LUTEC connect app,
Time, Twilight and Distance settings



Create a group and combine your **LUTEC connect** luminaires with DAWNY.

dawny

accessories

Automatically control your outdoor lights with DAWNY outdoor & indoor motion sensor. Place the wireless,battery - powered detector anywhere and trigger your lights at any movement .

Versatile mounting options:Ceiling,Wall and Corner.



smart lighting technology



9760002330



CLASS III IP44 2 × 1.5 V 1300mAh NiMH AA battery Sensor Plastic





First steps ••••

Download the App

1 Search and download the APP







or scan directly this QR code



(2) Login-Register



- Press **Register** to start a new one
- Enter your email address, set a new password, press Get Code
- Enter the code you received, and then press Next

(3) Login-With Existing Account



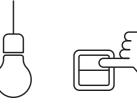
- Press Log in
- Enter your email address, and password, press Log in

Not connected is my choice *

If you want to use the light without app, please refer to this guide.

• Regular Light

After pulsing for **30 seconds**, switch off the lamp. The next time you switch it on, pairing mode (flickering) is cancelled. Back to pairing mode - 5 switch on/off



Battery Light

After pulsing for **10 seconds**, press the button, pairing mode (flickering) is cancelled. Back to pairing mode-press the button for 10s



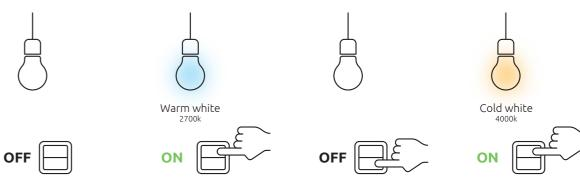


Already smart with your switch: 2 in 1 *

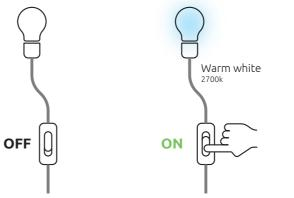
Already pre-set in all the light you can switch from a warm white colour temperature to a cold white with 2 clicks with any kind of switch.

This allows to change easily your light ambiance depending your mood or your activity.

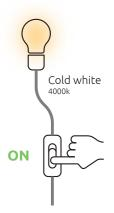
Wire Switch Light



Regular Light







^{*} Not supported by Solar and security category



First step

- Make sure your Bluetooth is activated on your phone
- *

Plug on or install the light

Click on your application



Your light is on - let's go

Lighting-Configuration





- Press Add New Device or "+" to enter the configuration interface
- Press Lighting (Bluetooth)
- Make sure the light has already been flashing, press **Next**

Notice: Please allow access to Bluetooth on your phone









- Start searching device, find the device
- **9** Press **Add** Start when it shows up
- **6** Waiting for the configuration, and then press **Next**
- Press Confirm

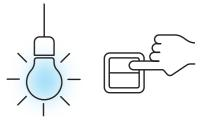
You don't find your light or device

How to make sure the light has already been flashing



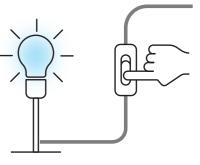
Regular Light

- 1 Power OFF your lights
- 2 Power cycle them 5 limes ON/OFF-ON/OFF-ON/OFF-ON: every time stay off for more than 2s)
- 3 Your light should be flashing in cool white



Wire Switch Light

- 1 Power OFF your lights
- 2 Power cycle them 5 limes ON/OFF-ON/OFF-ON/OFF-ON: every time stay off for more than 2s)
- 3 Your light should be flashing in cool white



Battery Light

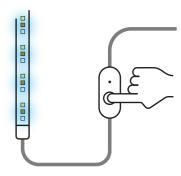
- 1 Power ON your light
- 2 Press ON/OFF button for 10s
- 3 Your light should be flashing in cool white





Strip Light

- 1 Power ON your light
- 2 Press ON/OFF button for 10s
- 3 Your light should be flashing in cool white



Light Control

Lighting control - Main Interface

3 main settings / 3 different-screen: White - Color - Scene





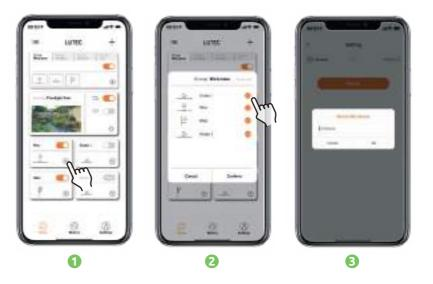


Groups management



How to group the devices?

Press + button to add different devices into one group



- Press on "+" from any product or existing group
- Select the device(s) you want to add
- € Enter the group name, press Ok

Control groups

Press the group on Home Interface, you can access the group control interface.





As a single light control interface. Multiple devices can be controlled at the same time, such as change color temperature, color, brightness and scene.

Find much more information on our dedicated website

www.lutec-connect.world





indoor & outdoor connected light



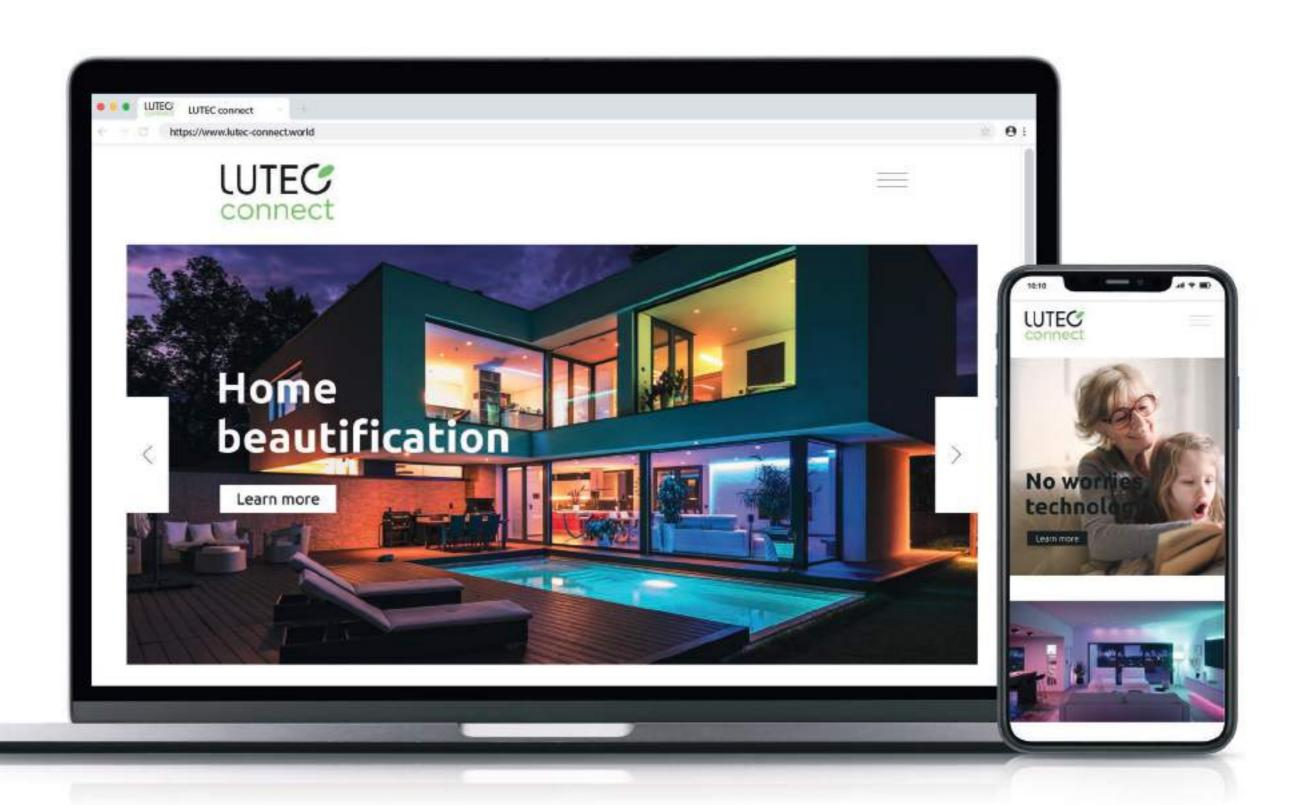


solar connected light





security camera light



Index: as per NEW ITEM NO.

Index: as per SERIES NAME

NEW ITEM	NAME	PAGE	NEW ITEM	NAME PA	4GE	NEW ITEM	NAME	PAGE	NEW ITEM	NAME	PAGE
5000501118	DROPA	75	8304801446	STAG	59	A60 E27	8731001316	131	KIRA	7288906118	79
5010901118	DROPSI	73	8402801446	VIRTUO	39	A60 E27	8731002316	131	KLIPA	8505401012	37
5189120118	GEMINI	81	8402802446	VIRTUO	39	ACCESS BOX	9704401361	140	KLIPA	8505401446	37
5193004118	QUBO	77	8402901012	CEPA	41	ALTUM	8304701012	49	LIBRA	7632406053	123
5193810118	CUBA	71	8402901446	CEPA	41	ALTUM	8304701446	49	LINEA	8101006331	35
5193812118	CUBA	115	8402902012	CEPA	41	ALTUM	8304702012	49	MAINS	7202201012	83
5196004118	POLLUX	117	8402902446	CEPA	41	ALTUM	8304702446	49	MINI LETO	6602903424	69
5267106001	ELARA	119	8403001012	PANTER	43	ARTICA	7635605331	125	MOA	8501701012	21
5267106118	ELARA	119	8403901012	TETRA	45	BARDO	8505601012	31	MOA	8501701446	21
5288811012	FLAIR	113	8403901446	TETRA	45	CARDI	6501702330	29	NOMA	8506201331	65
5288909118	KIRA	79	8500102331	PEPPER	67	CEPA	8402901012	41	NOMA	8506204331	65
6501702330	CARDI	29	8500401012	GLOBE	23	CEPA	8402901446	41	OPTIMA	8304201446	51
6602903424	MINI LETO	69	8500403012	GLOBE	25	CEPA	8402902012	41	OPTIMA	8304201448	51
6935501330	TUDA	93	8501701012	MOA	21	CEPA	8402902446	41	PANTER	8403001012	43
6935502330	TUDA	95	8501701446	MOA	21	CUBA	5193810118	71	PEPPER	8500102331	67
6935802012	KARLO	103	8501801361	PIALA	19	CUBA	5193812118	115	PIALA	8501801361	19
6938405330	GINBO	101	8505401012	KLIPA	37	DAWNY	9760002330	143	POLLUX	5196004118	117
6939501330	FADI	99	8505401446	KLIPA	37	DOMIO	8505501361	27	QUBO	5193004118	77
6941502330	FRAN	97	8505501361	DOMIO	27	DRACO	7622220012	121	QUBO	7193003118	77
7193003118	QUBO	77	8505601012	BARDO	31	DROPA	5000501118	75	REMOTE CONTROL	9702315361	139
7200501118	DROPA	75	8506201331	NOMA	65	DROPA	7200501118	75	RINA	8304301012	53
7202201012	MAINS	83	8506204331	NOMA	65	DROPSI	5010901118	73	RINA	8304301446	53
7288906118	KIRA	79	8600501012	STANOS	57	ELARA	5267106001	119	SCOP	8304601446	47
7622220012	DRACO	121	8600501446	STANOS	57	ELARA	5267106118	119	SCOP	8304601448	47
7632406053	LIBRA	123	8600502012	STANOS	57	ETNA	8304101446	55	SCOP	8304602446	47
7635605331	ARTICA	125	8600502446	STANOS	57	FADI	6939501330	99	SCOP	8304602448	47
8101006331	LINEA	35	8600504012	STANOS	57	FILAMENT A60 E27	8711001312	133	SMART SWITCH		141
8200801446	WANDIE	33	8600504446	STANOS	57		8712501312	133	STAG	8304801012	59
8304101446	ETNA	55	8711001312	FILAMENT A60 E27		FILAMENT G125 E27		133	STAG	8304801446	59
8304201446	OPTIMA	51	8711101312	FILAMENT ST64 E27	7 133	FILAMENT G95 E27	8711201312	133	STANOS	8600501012	57
8304201448	OPTIMA	51	8711201312	FILAMENT G95 E27	133	FILAMENT ST64 E27	8711101312	133	STANOS	8600501446	57
8304301012	RINA	53	8711301312	FILAMENT G125 E27	133	FLAIR	5288811012	113	STANOS	8600502012	57
8304301446	RINA	53	8712501312	FILAMENT C E14	133	FRAN	6941502330	97	STANOS	8600502446	57
8304601446	SCOP	47	8731001316	A60 E27	131	G100 E27	8731201316	131	STANOS	8600504012	57
8304601448	SCOP	47	8731002316	A60 E27	131	GEMINI	5189120118	81	STANOS	8600504446	57
8304602446	SCOP	47	8731201316	G100 E27	131	GINBO	6938405330	101	TETRA	8403901012	45
8304602448	SCOP	47	8731601316	GU10	131	GLOBE	8500401012	23	TETRA	8403901446	45
8304701012	ALTUM	49	8731602316	GU10	131	GLOBE	8500403012	25	TUDA	6935501330	93
8304701446	ALTUM	49	9702315361	REMOTE CONTROL	139	GU10	8731601316	131	TUDA	6935502330	95
8304702012	ALTUM	49	9704401361	ACCESS BOX	140	GU10	8731602316	131	VIRTUO	8402801446	39
8304702446	ALTUM	49	9706201361	SMART SWITCH	141	KARLO	6935802012	103	VIRTUO	8402802446	39
8304801012	STAG	59	9760002330	DAWNY	143	KIRA	5288909118	79	WANDIE	8200801446	33